

# SB72-301CR PHY Patch

**NetBurner Part Number: SB72-301CR** 

**Description: New Ethernet driver for Ethernet PHY component** 

**Software Required: NNDK 1.99 Final** 

Implementation Date: January 26, 2012

NOTE: If your application was built with NNDK 2.5.2 or later, do not use the patch. Your software already has support for the new Ethernet PHY.

#### **Step one:**

Verify that your NNDK release version is 1.99 by opening the release tag file located here: C:\nburn\release\_tag

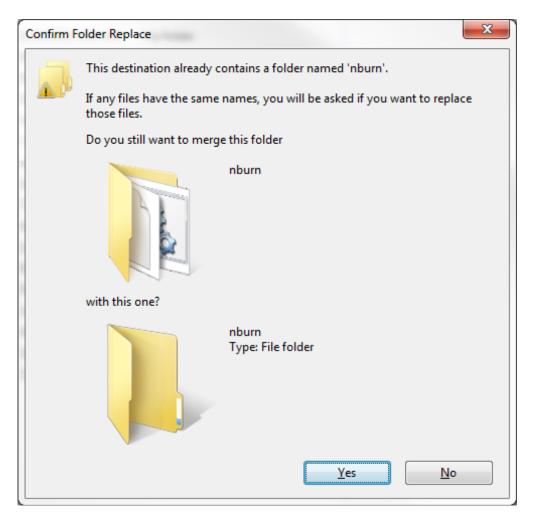
#### **Step two:**

Download the "SB72\_NNDK199\_Micrel\_Ethernet\_Patch.zip" from the NetBurner website.

NOTE: Contact NetBurner Sales at <a href="mailto:sales@netburner.com">sales@netburner.com</a> and request the "SB72 NNDK199 Micrel Ethernet Patch".

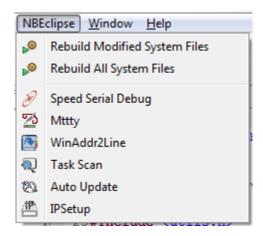
### **Step three:**

Unzip the "SB72\_NNDK199\_Micrel\_Ethernet\_Patch.zip" file and then copy and paste the entire directory over the c:\nburn directory. You should receive a message such as the following:

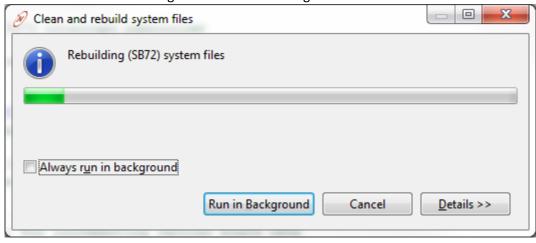


# Step four:

Open NetBurner Eclipse and Rebuild All System Files. The dropdown menu should look like this:



You should receive a message such as the following:



### **Step five:**

Recompile your application. The NetBurner software will automatically recognize the type of PHY used, so new code images can be used for both the SB72-300CR (AMD PHY) and SB72-301CR (Micrel PHY) hardware assemblies.

If you have any questions please contact our sales team at sales@netburner.com.

Sincerely,

**NetBurner Customer Service**